

PSk2-15 CS-F32-60-2

Solar Surface Pump System

System Overview

Head max. 80 m Flow rate max. 41 m³/h

Technical Data

Controller PSk2-15

- High efficiency solar pump controller
- Hybrid power (solar / grid / generator) support with LORENTZ SmartSolution
- Inputs for water meter, pressure sensors, digital switches
- Simple configuration with LORENTZ PumpScanner Android™App
- Onboard data logging and system monitoring
- Inbuilt applications for constant pressure, constant flow and daily amount
- Integrated Sun Sensor
- Active temperature management
- Integrated MPPT (Maximum Power Point Tracking)

 Power
 max. 15 kW

 Input voltage
 max. 850 V

 Optimum Vmp**
 > 575 V

 Motor current
 max. 24 A

 Efficiency
 max. 98 %

 Ambient temp.
 -30...50 °C

 Enclosure class
 IP54

Motor AC DRIVE CS-F 11kW

- · Highly efficient 3-phase AC motor
- Frequency: 25...51 Hz

 Motor speed
 1.400...2.905 rpm

 Power factor
 0,87

 Insulation class
 F

 Enclosure class
 IPX4

Pump End PE CS-F32-60-2

- Premium materials
- Optional: dry running protection
- Centrifugal pump



Pump Unit PUk2-15 CS-F32-60-2 (Motor, Pump End)

Water temperature max. 70 °C Suction head acc. to COMPASS sizing

Standards

 ϵ

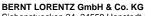
2006/42/EC, 2004/108/EC, 2006/95/EC

IEC/EN 61702:1995, IEC/EN 62253 Ed.1

The logos shown reflect the approvals that have been granted for this product family. Products are ordered and supplied with the approvals specific to the market requirements.

**Vmp: MPP-voltage under Standard Test Conditions (STC): 1000 W/m² solar irradiance, 25 °C cell temperature



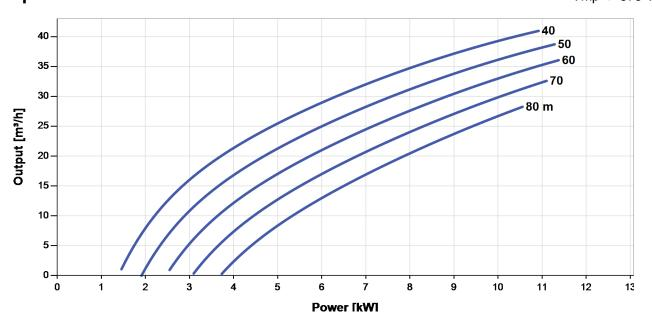




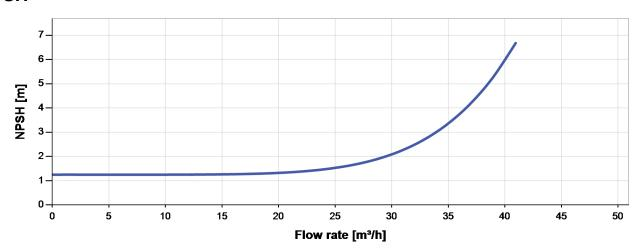
PSk2-15 CS-F32-60-2

Solar Surface Pump System

Pump Chart Vmp* > 575 V



NPSH



The NPSH (Net Positive Suction Head) is NOT the operating suction head. To calculate the operating suction head please refer to the installation manual.

 $^{\star}\text{Vmp: MPP-voltage under Standard Test Conditions (STC): } 1000 \text{ W/m}^{2} \text{ solar irradiance, } 25 \text{ }^{\circ}\text{C cell temperature}$







PSk2-15 CS-F32-60-2

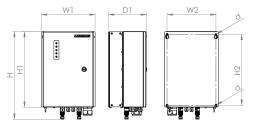
Solar Surface Pump System

Dimensions and Weights

Controller

H = 500 mmH1 = 450 mm

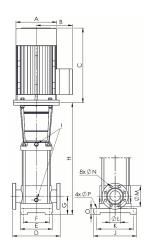
H2 = 421 mmW1 = 320 mmW2 = 290 mmD = 9.0 mmD1 = 226 mm



Pump Unit

A = 330 mm B = 255 mmC = 490 mmD = 320 mmE = 225 mmF = 170 mmG = 105 mmH = 960 mmI = G1/2"J = 298 mmK = 240 mmL = 74 mm

M = 145 mmN = 18 mmO = 30 mmP = 14 mm



Net weight

Controller	18 kg
Pump Unit	185 kg
Motor	107 kg
Pump End	78 kg